**Details for upcoming Grundy County REC member event** ► See Page 5

Grundy County
REC announces
scholarship winners

Plant a no-till garden
this spring

Pecan-inspired

recipes



### Volume 74 • Issue 4

FDITOR Ann Thelen

ART DIRECTOR Joel Clifton

### **EXECUTIVE VICE PRESIDENT** Chuck Soderberg

### DIRECTOR OF COMMUNICATIONS Erin Campbell

### **BOARD OF DIRECTORS**

Steve Seidl, District 5 - President Don Shonka, District 2 - Vice President Roger Solomonson, District 3 - Secretary/Treasurer Darrell Jensen, District 4 - Asst. Secretary/Treasurer Gordon Greimann, District 6 Neal Heldt, District 7 Kenneth VandenBerg, District 1 Marion Denger, Prairie Energy Cooperative -NRECA Representative Brian Krambeer, MiEnergy Cooperative -Managers' Representative

Living with Energy in Iowa magazine (ISSN: 1935-7176) is published monthly by the Iowa Association of Electric Cooperatives, a not-forprofit organization representing Iowa's member-owned local electric cooperatives. Association address: 8525 Douglas Ave., Suite 48, Des Moines, IA 50322-2992. The phrase Living with Energy in Iowa is a mark registered within the state of Iowa to the Iowa Association of Electric Cooperatives. The magazine does not accept advertising.

Editorial Office: 8525 Douglas Ave., Suite 48, Des Moines, IA 50322-2992. Telephone: 515-276-5350. E-mail address: editor@livingwithenergyiniowa.com. Living with Energy in Iowa magazine does not assume responsibility for unsolicited items.

Website: www.livingwithenergviniowa.com

**Postmaster:** Send address changes to *Living with Energy in Iowa* magazine, 8525 Douglas Ave., Suite 48, Des Moines, IA 50322-2992. Periodicals Postage Paid at Des Moines, Iowa, and at additional mailing offices.

Change of Address: Every local electric cooperative maintains an independent mailing list of its members, so please send your change of address directly to your local electric cooperative's office. Living with Energy in Iowa magazine cannot make an address change for you.

© Copyright 2021, Iowa Association of Electric Cooperatives. No portion of the editorial, photographic or other content of *Living with Energy in Iowa* magazine or its website may be reproduced without written permission of the editor.





CONTENTS APRIL 2021

### **Features**

# A brotherhood of cooperative linemen

Lineworkers are some of the most visible people at your local co-op. Meet the Freml family of western Iowa, where all five children became cooperative linemen.

# **Pecan-inspired recipes**

April is National Pecan Month, and these recipes from Iowa's co-op cooks celebrate all things pecan. PLUS: Find out how you can receive a \$25 credit on your power bill!

# 10 Tips for planting an efficient, no-till garden

It's almost time to plant a garden, and there are some steps you can take to make your home garden more efficient.







# **Favorites**

# **Statewide Perspective** Spring forward with safety

# **Editor's Choice Contest**

Win \$100 to plant a vegetable garden

# **14** Safety Matters

Grain bin clearances

### 15 Out Back

Challenges of today's cooking



# Spring forward with safety in mind

## BY SCOTT MEINECKE

Spring is in full swing, and there are several safety precautions to be mindful of this season:

# Call before you dig

April is National Safe Digging Month for a reason! Many of us will be working on landscaping and home improvement projects. Remember to contact Iowa One Call at least two business days before you dig to any depth so underground utilities can be properly located and marked. It's the law, and it could save your life or prevent serious damage. Before you dig, call Iowa One Call at 8-1-1 or visit www.IowaOneCall.com to process your request.

### Move over or slow down on the road

We need your help in keeping our lineworkers, engineers and maintenance workers safe on Iowa's roadways. If you see any vehicle stopped on the side of the road with flashing lights activated, you are required by law to move over or slow down, preferably both. Please give our employees room on the road; their families thank you!

### Kids at play

Talk to your children about the dangers of electricity and to stay away from power lines, utility poles and pad-mounted transformers. Keep kites, balloons and flying toys away from electric equipment and always assume power lines are energized and dangerous. Never use electricity near pools or water without using ground fault circuit interrupter (GFCI) outlets.

### When thunder roars, go indoors

Storm season has returned and there is no safe place from lightning when you're outside. Be aware of weather forecasts and watch for developing thunderstorms as lightning can strike many miles

ahead of a storm front. If you hear thunder, seek shelter immediately

> because it indicates lightning is within 10 miles of you. Safe shelters include inside a building or in an enclosed metal-topped vehicle. Authorities warn against outdoor activity until 30 minutes after the last clap of thunder is heard.

## Safety in the field

As you head into the fields to plant, keep a 10-foot clearance between your equipment and power lines at all times. Take time to study where all overhead power lines, poles and guy wires are located on your property and inform your workers about them. Plan your route between fields and on public roads so that you avoid low-hanging power lines; never attempt to raise or move a power line to clear a path. When moving large equipment or high loads near a power line, always use a spotter to help make certain that contact is not made with a line.



If equipment comes into contact with a power line, assume the line is energized and deadly. The operator should NOT get off the machinery unless in immediate danger. If the operator touches the ground and the equipment at the same time, they will become a channel for electricity. Instead, the operator should stay on the equipment and contact the local electric utility or 911 immediately to report the incident so power lines can be deenergized safely before exiting.

Scott Meinecke is the director of safety and loss control for the Iowa Association of Electric Cooperatives.

# EDITOR'S CHOICE CONTEST

# Win a \$100 gift card to plant a vegetable garden



It's almost time to plant a garden, and there are some steps you can take to make your home garden more efficient. Learn more on Pages 10-11 of this issue. Plus, we'll award one lucky winner with a \$100 gift card from a local nursery to plant your garden this year!

# Visit our website and win!

Enter this month's contest by visiting www.livingwithenergyiniowa.com no later than April 30, 2021. You must be a member of one of lowa's electric cooperatives to win. There's no obligation associated with entering, we don't share entrant information with anyone and multiple entries from the same account will be disqualified. The winner of the Breville Juice Fountain from the February issue was Dawn Reiser from Raccoon Valley Electric Cooperative.

# LOCAL PERSPECTIVE

# Thank a lineworker on April 12

### BY MICHAEL GEERDES

24/7.

If you were asked to associate an image or a person with Grundy County REC, I bet you would picture a lineworker. One of the most visible employees of the co-op, lineworkers work tirelessly to ensure our community receives uninterrupted power

"Lineworker" is listed as one of the top 10 most dangerous jobs in the U.S. This is understandable as they perform detailed tasks near high-voltage power lines. Regardless of the time of day, having to brave stormy weather and other challenging conditions, lineworkers get the job done.

Being a lineworker is not a glamorous or easy profession. It takes years of specialized training,

ongoing education, dedication, and equally important, a sense of service and commitment. How else can

you explain the willingness to leave the comfort of your home to tackle a challenging job in difficult conditions, when most are sheltering comfortably at home? This dedication and sense of service to the community is truly what sets them apart. That's

why we set aside the second Monday in April to celebrate and recognize the men and women who work around the clock to keep the lights on.

While lineworkers may be the most visible employees at Grundy County REC, it's important to note that there is also a team of highly skilled professionals working behind the scenes. The ongoing expertise and guidance of the operations department; member services and consumer accounting standing by to take your calls and questions. Our

information technology experts are continuously monitoring our system to help safeguard sensitive data. And these are just a few of the folks who work together to ensure we can deliver the service and reliability you expect and deserve. Without them, our lineworkers wouldn't be able to "bring the light" to our community.

Our dedicated and beloved lineworkers are proud to represent Grundy County REC, and they deserve all the appreciation and accolades that come their way on Lineworker Appreciation Day.

On April 12, and any time you see a lineworker, I hope you'll join me in thanking them for their exceptional service. I also hope you'll remember that you have a dedicated team of professionals working behind the scenes at the co-op whose commitment to service runs just as deep.

Michael Geerdes is the general manager of Grundy County REC.





Office: Grundy County REC 303 N Park Avenue P.O. Box 39 Grundy Center, IA 50638

Phone: 319-824-5251 or 1-800-390-7605

Fax: 319-824-3118

Call Before You Dig (Iowa One Call):

800-292-8989

**Website:** www.grundycountyrecia.com **Facebook:** facebook.com/GrundyCountyREC

E-mail: mgeerdes@grundycountyrecia.org
Office Hours: Monday-Friday, 8 a.m.-4:30 p.m.
Call our office 24/7: 319-824-5251

General Manager/CEO: Michael Geerdes

Officers and Directors:


District 1: Kevin Pruisner District 2: Norbert Boyle

District 3: Nick Strohbehn District 4: Larry Rohach

District 5: Matt Kopriva District 6: David Schmidt

District 7: Jason Paper

This institution is an equal opportunity provider and employer



# **Protection from 2021 historic** weather costs

As we saw during February's cold snap and the energy emergency that followed, we were reminded that having a stable, reliable and affordable power supply is critical to our everyday lives.

As a Grundy County REC member-owner, you belong to a broad network that helps spread risks across many cooperatives, which can absorb wild swings in energy prices. While your February bill was possibly higher than expected, know that cooperative members are only billed for their consumption.

Did you plug in extra space heaters to stay warm? Use those heaters more often? No matter how you used it or when your bill will only reflect consumption. Corn



Belt Power Cooperative's members, including Grundy County REC, will pay the same rate during and after the energy emergency as was paid before. Our members are not directly exposed to volatile market prices. That's the power of being connected to a co-op power supply, and that's the power of co-op membership! 🗲

## MEMBER EVENT



# Mark your calendars for June 26 member event

Grundy County REC will host an informational member event on Saturday, June 26, at Hansen's Dairy Farm in Hudson. Following a short presentation, registered and participating members and their families can enjoy a Hansen Dairy Farm tour. Spots will be limited.

Additional information regarding the event and registration will be coming soon. 🗲

# CONGRATULATIONS!

# **Kopriva family** welcomes son

Congratulations to Matt Kopriva, assistant board secretary and treasurer, and his wife Iaime on the newest addition to their family. Lane



James Kopriva was born on March 4, and weighed 7 lbs., 8 oz. and was 20 inches long. Everyone is happy and healthy. Congratulations to the Kopriva family! 🗲

# SOCIAL MEDIA

# Like us on **Facebook**



Like Grundy County REC on Facebook (@GrundyCountyREC) to stay up-to-date on energy efficiency information, safety tips, current promotions, outages and more. 🗲

FINANCIAL MATTERS

# **Know your billing options**

In addition to the traditional monthly bills that are mailed for you to issue payment, Grundy County REC has additional

options available.

**Auto payment** 

Bank draft: Your account will be debited automatically on the 30th of each month in the amount of that month's bill.

Recurring credit card payment: Your Visa or Mastercard will be debited automatically on the date of your choice, between the 10th and 28th of the month, for the bill

For bank draft and recurring credit card payment options, you still have the choice to receive a paper bill showing the amount that will be paid each month. Either option

can be set up by visiting our online payment system – https://ebiz. grundycountyrecia.org or calling the

office at 319-824-5251.

# **Paperless billing**

Our members have the option to sign up for paperless billing. Rather than receiving a paper bill in the mail each month, we will send you an email to notify you

that your bill is available online.

Paperless billing can be set up through our online payment system https://ebiz.grundycountyrecia.org.

# **Budget billing**

Budget billing allows members to pay the same amount each month based on average bills over 12 months. To set up budget billing, call our office and speak with Nichole at 319-824-5251.

# A brotherhood of linemen connected through cooperative service

# BY ANGELA CATTON

Electric cooperatives set aside the second Monday in April to celebrate and recognize the men and women who work around the clock to keep the lights on. Lineworkers are some of the most visible people at your local co-op, and every day of the year, we appreciate the commitment and passion they bring to serving members.

In many families, the tradition of being a lineman may involve some family members across generations. For the Freml family of western Iowa, all six children in a single generation became linemen.

# A legacy begins

The Freml co-op story begins in Denison in the 1950s, on a 200-acre family farm. Wesley (Wes) and Rita Freml were grain farmers who also raised livestock and received their electric service from South Crawford Rural Electric Cooperative (which eventually became Western Iowa Power Cooperative).

The Fremls raised six children – all boys – on that farm. Sons Jim, Tom, Charley, Rich, Joe and Gerry were responsible for contributing to the operation. While having six sons to carry on the operation would have been a dream come true for Wes, he quickly realized he was facing a dilemma – farm work was tough, and there wasn't enough land to pass along to six boys. How could he secure a future for his sons, raised with a foundation of service to their neighbors and the agricultural community?

Jim. Wes' eldest son, Jim, seemed curious when the local REC guys came around the farm. "Dad worked horse teams with a few guys who worked for the REC, and he had spoken to them about their experiences," he explains. A neighbor, Vernon Newman, also



Photo Credit: Ed Thompson, October 2010 issue of Rural Electric magazine. Used with permission.

served on the board of directors.

Wes took Jim to the REC, where they learned there would be an opening due to an upcoming retirement. The timing was perfect for Jim, so he went to power line school at Northwest Iowa Vocational School (now known as Northwest Iowa Community College) in Sheldon. He graduated in 1973 and went to work for South Crawford Rural Electric Cooperative.

# Following in their brother's footsteps

Tom. Tom had an affinity for farm work and often performed odd jobs for several neighboring farms. "We were Baby Boomers and at that time, every family had a big batch of kids," Tom says. "Since land was scarce, I knew I might have to consider another career but wanted to stay in a rural setting. I also enjoyed working for the neighbors we knew so well."

Tom talked with Jim about his work and soon realized that work for a co-op provided opportunities to serve the rural community.

Tom completed his education at Northwest Iowa Vocational School, graduating just one year and three months after his big brother. Tom went to work for Central Iowa Power Cooperative (CIPCO) in Creston.

Charley. Charley was convinced his career would take on a different trajectory. Following high school, he worked at the local meat-packing plant. The work was hard. "You wore rubber boots and gloves all day long. I wasn't happy in that environment," recalls Charley.

Wes saw the careers Jim and Tom were building and felt compelled to give Charley a gentle push. He offered to pay Charley's tuition to Northwest Iowa Vocational School if Charley could pay for his room and board. "I was a saver," Charley adds. Covering room and board was easy, and he couldn't pass on the opportunity. He graduated from the lineman program in 1977 and went to work for Glidden REC, which later became Raccoon Valley REC.



Gerry. Wes had helped his youngest son Gerry rent and work ground while he was still in high school. Gerry enjoyed the work but was experiencing the pressures of the farming economy in the early 1980s. Gerry admits, "I saw no future in it. I knew I wanted to go to school in Sheldon, too." Two weeks after graduation, Gerry headed for power line school, graduating in 1981. Soon after, he accepted a position with Northwest Iowa Power Cooperative (NIPCO) on the Harlan Outpost crew.

Rich. Rich worked for the local Safeway grocery store and thoroughly enjoyed it. "This was going to be my career," Rich says. "But when the national office closed many of Iowa's stores, I was forced to consider other options." Rich trained in law enforcement, walked beans and even acquired a CDL (chauffeurs driving license) and worked a pop-route.

Rich felt uninspired. Brother Gerry had learned of an opening for a boom truck operator at Nishnabotna Valley REC in Harlan and Rich was soon hired (in 1983). After four years of driving the boom truck, Rich began assisting with installing radio-controlled switches at member locations to support the co-op's load management program. From there, Rich moved into member services.

Joe. Joe also became a lineman after completing coursework in telecommunications at Des Moines Area Community College. Joe took employment with an Iowa co-op, but it was a telephone cooperative in Lake Mills. As telephone companies underwent deregulation, Joe was bounced from telco to telco and became frustrated with the experience. He went to work for Adams County REC, which became

Southwest REC, in Corning. Joe died in 2012.

The surviving brothers, except for Gerry, who serves as crew foreman for NIPCO's Harlan Outpost, are enjoying retirement from their respected cooperatives. Gerry will soon follow in their footsteps, too.

# Foundation for the next generation

Rita Freml passed in 2004 and Wes in 2014, leaving a legacy of cooperative linemen. "Dad was really proud of that school in Sheldon," Gerry says. "When he passed, the family created two \$500 scholarships in their name for students pursuing linework." The next generation of Freml

lineworkers continues in Jim's son Lance who serves as a journeyman lineman for Pella Cooperative Electric Association.

While linework has its challenges and can be dangerous, it can also be gratifying. Like the Freml brothers' experiences, lineworkers know that their service benefits rural communities.

"When storms take out the power, and you get the lights turned back on, members really appreciate the work of the co-op," Charley says. "It's rewarding work to serve co-op members."

Angela Catton is the manager of member relations and development for Northwest Iowa Power Cooperative.









# **Frosted Pecan Bars**

- cup pecans, chopped
- cups butter, divided
- 1 cup brown sugar
- cup white sugar
- 2 eggs
- 21/2 teaspoons vanilla, divided
- 1½ cups flour
  - 2 teaspoons baking powder pinch of salt
  - 2 cups powdered sugar
- 3 tablespoons hot water
- 18 pecan halves

Sprinkle chopped pecans over bottom of greased 9x13-inch baking dish. Melt 1 cup butter, then combine with brown sugar, white sugar, eggs and 2 teaspoons vanilla. Beat well. Combine flour, baking powder and salt. Add to wet ingredients and mix well. Pour batter (it will be very thick) over chopped pecans. Spread evenly and bake at 350 degrees F for 35-40 minutes. Brown 1/3 cup butter over low heat. Add powdered sugar, ½ teaspoon vanilla and hot water. Beat with electric hand mixer until smooth. Quickly spread over warm bars and top with pecan halves. Cut when cool. Makes 18 bars

> Jennine Maas • Casey **Guthrie County Rural Electric Cooperative**

- **Glazed Pecans** 
  - pound pecan halves
  - cup sugar

Boil pecans in water for 1 minute and rinse under hot water. In a large bowl, add sugar to pecans and stir until sugar is dissolved into pecans. Heat oil and fry pecans ½ pound at a time. Fry for 3-5 minutes or until golden in color. Remove from oil and drain in sieve. Spread on paper to cool. Great to share in little bags or jars as Easter gifts! Serves 10-14

> Camilla Williamson • Albia **Chariton Valley Electric Cooperative, Inc.**

# **Peach Praline Pie**

- 4 cups peaches
- cup sugar 1/2
- tablespoons quick tapioca
- teaspoon lemon juice
- 1/4 cup flour
- 1/4 cup brown sugar
- cup pecans
- cup butter, softened pie shell

Combine peaches, sugar, tapioca and lemon juice. Set aside for 15 minutes. Mix flour, brown sugar, pecans and butter into a praline mixture. Place 1/3 praline mixture in the bottom of pie shell. Pour in peach mixture. Crumble the remaining praline mixture on top of peaches. Bake at 350 degrees F for 25 minutes.

> Patrice Bottjen • Remsen **North West Rural Electric Cooperative**

# Pecan Pie Bars

- cups flour
- cup brown sugar
- cup margarine or butter, softened
- 5 eggs
- 1 cup white sugar
- 1 cup light corn syrup
- teaspoon vanilla
- cups chopped pecans

Make crust by mixing flour, brown sugar and margarine (can substitute brown sugar with 1/3 cup white sugar). Press in 9x13-inch pan. Bake at 350 degrees F for 10 minutes. Mix eggs, white sugar, corn syrup, vanilla and pecans together. Pour over partially baked crust. Bake bars at 325 degrees F for 40 minutes or until they reach the consistency of pecan pie. Makes approximately 24 bars

> **Allyson Bailey • Hamilton Chariton Valley Electric Cooperative, Inc.**

temperature. For the best your shelled in an airtight and up to two years in a

sealed plastic

Tips Source:

**STORING** 

**PECANS** 

the pecan's

buttery taste,

Council

American Pecan

# **Pecan Chicken**

- 1 cup pecans
- 1/2 cup breadcrumbs
- 1 teaspoon dried basil
- 4 skinless chicken breasts salt and pepper
- 1/4 cup honey mustard
- tablespoons olive oil, approximately

Grind pecans in food processor. Combine pecans, breadcrumbs and basil in a bowl. Season the chicken with salt and pepper. Brush each chicken breast with honey mustard and coat in crumb mixture. Place chicken on baking sheet then drizzle with olive oil. Bake at 400 degrees F for 15-20 minutes. Serves 4

> Karen Schwickerath • Waverly **Butler County Rural Electric Cooperative**

# **Kentucky Pecan Pie**

- cup white corn syrup
- 1 cup dark brown sugar
- ⅓ teaspoon salt
- ⅓ cup butter or margarine, melted
- 1 teaspoon vanilla
- 3 whole eggs, slightly beaten 9-inch unbaked pie shell
- heaping cup whole pecans, shelled whipped cream or ice cream, optional

Combine syrup, sugar, salt, butter and vanilla, mix well. Add slightly beaten eggs. Pour into unbaked pie shell. Sprinkle pecans all over. Bake at 350 degrees F for 45-50 minutes for a gas oven. If using an electric oven, add 15-20 minutes to baking time. Test pie after 45 minutes. If a toothpick inserted in the center comes out clean, it's done. When cooled, top with whipped cream or ice cream if desired.

> **Raymond Robbins • Fort Madison Access Energy Cooperative**

# **Pecan Pie Muffins**

- cup pecans, chopped
- 1 cup firmly packed brown sugar
- cup flour
- large eggs
- cup butter, melted

Mix pecans, brown sugar and flour in mediumsized bowl. In a separate bowl, beat eggs well and mix in butter. Pour wet ingredients into dry ingredients and mix well. Fill muffin tins with foil or silicone liners and add 3/3 cup batter to each. Bake at 350 degrees F for 20 -25 minutes. Yield: 12 muffins

> **Sheryl Murphy • Mystic Chariton Valley Electric Cooperative, Inc.**

# **Pecan-Cinnamon-Apple Pork Chops**

- 2 tablespoons butter, divided
- boneless pork loin chops
- 3 tablespoons brown sugar
- teaspoon ground cinnamon
- teaspoon ground nutmeg
- teaspoon salt
- medium tart apples, thinly sliced
- tablespoons chopped pecans

In a large skillet, heat 1 tablespoon butter over medium heat. Add pork chops and cook 6-8 minutes on each side or until a meat thermometer reads 145 degrees. Meanwhile, in a small bowl, mix brown sugar, cinnamon, nutmeg and salt. Remove pork chops when cooked; keep warm. Add apples, pecans, brown sugar mixture and remaining butter to pan. Cook and stir until apples are tender. Serve apple pecan mixture with pork chops. Serves 4

> Jackie Netherton • Ida Grove **North West Rural Electric Cooperative**

## **HEART-SMART**

**PECANS AND PRODUCE** 

Pecans contain

the types of bioactive

brightly

Flavonoids

are powerful

day of most nuts, such as pecans, as part of a diet low in saturated

may reduce

**IN FIBER** serving of raw pecans you get 12 grams of "good" mono-

**LOW IN** CARBS, HIGH

or sodium.

fat, with 0

fiber.

# Wanted: Spectacular Sandwiches The Reward: \$25 for every one we publish!

Whether they are hot or cold, toasted or grilled, on a bun or bread, sandwiches are a versatile canvas for creativity. If we run your recipe in the magazine, we'll send a \$25 credit for your electric co-op to apply to your power bill. Recipes submitted also may be archived on our website at www.livingwithenergyiniowa.com.

The deadline is April 30, 2021. Please include your name, address, telephone number, co-op name and the recipe category on all submissions. Also provide the number of servings per recipe.

recipes@livingwithenergyiniowa.com (Attach your recipe as a Word document or PDF to your email message.)


### MAIL:

# **Recipes**

Living with Energy in Iowa 8525 Douglas Ave., Suite 48 Des Moines, IA 50322-2992

# Tips for planting an efficient,

BY PAT KEEGAN AND BRAD THIESSEN





It's almost time to plant a garden, and there are some steps you can take to make your home garden more efficient.

# Try no-till gardening

One exciting approach to gardening is no-till, also known as no-dig. No-till gardens have been gaining ground with farmers in recent years, partly because of the energy savings. The principles behind no-till gardening work well for large farms as well as smaller home gardens. No-till can be done without chemicals. Research shows that this approach can produce more fruits and vegetables within a few years, and they get better over the long term. Best of all, this approach to gardening takes less time and effort – and you won't even have to

fire up the rototiller!

Two ideas are at the heart of notill gardening. First, don't break up the soil. We usually think that by breaking up the soil and mixing it up, we keep weeds from growing. But tilling can bring weed seeds that are deep in the soil to the top where they can germinate and grow. Tilling also destroys microbes in the soil that bring nutrients to the plants.

# Incorporate compost and mulch

The second idea is to spread thick layers of compost and other mulch on top of the soil. When compost and other mulch are spread on top, they feed the soil from above, the same way leaves in a forest fall to the ground, decompose and turn into rich soil over time. When you build up the soil by spreading layers of compost

# no-till garden



and other mulch on top, the weed seeds are kept dormant. Mulch keeps the soil moist, so less water is used to irrigate, which means less electricity use for pumping water from your well or community water system.

Your no-till garden can be planted at ground-level or in raised beds. Start by laying weed-blocking material on top of the old dirt. Sheets of cardboard are often used because they will decompose over time. Then spread at least 4 inches of weed-free soil or compost on top.

If the soil under the cardboard is reasonably loose, you can probably start planting right away. Your garden may be less productive the first year but will grow healthier and have less weeds every season from then on. If the ground is heavily compacted or clay, you may have to till in some compost or healthy soil before laying down the cardboard and give it a year for the new mix to get looser.

In the fall, you can cut the dead plants at ground level and leave the roots in the ground to decompose

over the winter. You may also want to plant a cover crop, like peas, fava beans or barley late in the growing season. Setting up a no-till garden takes a fair bit of work, but it will require less maintenance in the future and get healthier every year.

If you're ready to try your hand at planting a no-till garden, many colleges and universities offer classes and resources for folks who are not enrolled as students. You can also watch a variety of videos online that can guide you through setup and long-term care.

These tips will help you prepare for a more energy-efficient garden this season. Happy planting and eating!

Pat Keegan and Brad Thiessen of Collaborative Efficiency write on energy efficiency topics for the National Rural Electric Cooperative Association, the national trade association representing more than 900 local electric cooperatives. From growing suburbs to remote farming communities, electric co-ops serve as engines of economic development for 42 million Americans across 56% of the nation's landscape.

# Tips to reduce energy use related to gardening:

- Use drip systems, which lose less water to evaporation.
- Add timers as a convenient way to control irrigation, but be sure to override the timer and shut off watering cycles when a rain shower can do the job.
- Consider purchasing a rain barrel for energy efficient
- Learn how to store your produce to reduce waste.
- Make sure your freezer is







STUDENT LEADERS

# **Grundy County REC announces scholarship winners**

Grundy County REC would like to thank everyone who took the time to apply for the scholarship program this year; many excellent candidates submitted applications. We are excited to announce that our cooperative was able to award five scholarships instead of four, as one of our candidates was selected for the \$1,000 Basin Electric Power Cooperative (Basin) scholarship through Corn Belt Power Cooperative (Corn Belt) for her excellent submission.

### **Ella Hommel**

- Scholarship award: \$1,000 Basin scholarship through Corn Belt
- High school: **Grundy Center** High School
- Parents: Laura & Dave Hommel
- Education plans: Iowa State University; majoring in Animal Science with a minor in **Economics**

### Sara Hansen

- Scholarship award: \$1,000 Grundy County REC for Basin
- High school: Hudson High School
- Parents: Amy Burman & Brent Hansen
- Education plans: Des Moines Area Community College – Elementary Education AA Transfer Degree

### **Frances Jackson**

- Scholarship award: \$750 Grundy County REC
- High school: GMG High School
- Parents: Ann & Matt Jackson
- Education plans: Iowa State University; majoring in Agri-**Business and Accounting**

## **Wesley Willis**

- Scholarship award: \$750 Grundy County REC
- High school: Grundy Center High School
- Parents: Lori & Jesse Willis
- Education plans: Northwest Missouri State University; majoring in Biology and Agriculture

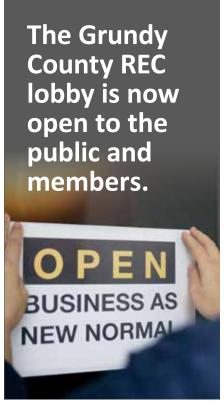
# **Hannah Tjepkes**


- Scholarship award: \$750 Grundy County REC
- High school: Hudson High School
- Parents: Wendy & Delwyn Tjepkes
- Education plans: Iowa State University; majoring in Political



Science – Pre-Law Track

Congratulations to these five scholarship winners. We look forward to seeing you grow and excel in your academic endeavors. 🗲





# **Board President Rohach receives** leadership certificate

**During Grundy** County REC's February board meeting, Norb Boyle, director, presented Larry Rohach, president (right), with a National Rural Electric Cooperative **Association Director** Gold Renewal Certificate. Receiving this certificate shows Rohach's commitment to continuing his education and reinforces his stature as part of a group of experienced and educated directors. Congratulations, Larry! 🗲



# RELIABILITY MATTERS Line construction underway The linemen at Grundy County REC didn't let winter weather stop them from making progress on new line construction in the Clutier area this past month. 🗲 Karl Nielsen, first class lineman; Erik Freese, foreman; Shane Usher, 1000-hour lineman

# **Energy Efficiency** Tip of the Month

Some manufacturers set water heater thermostats at 140 degrees, but most households usually only require them to be set at 120 degrees.

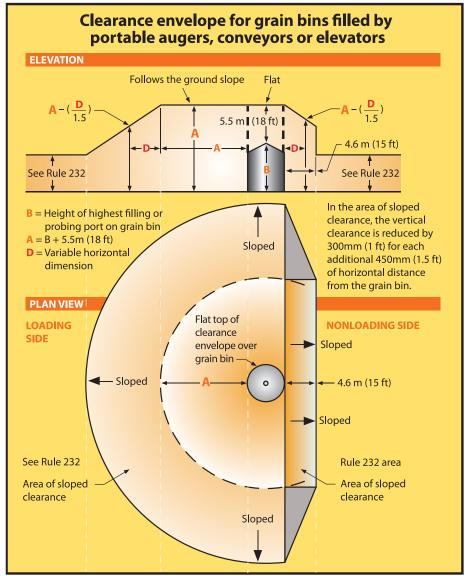
Consider lowering your water heater's temperature to save energy and slow mineral buildup in the heater and pipes.

Source: www.energy.gov



# Clearance envelope for grain bins filled by permanently installed augers, conveyors or elevators P = Probe clearance $V_1$ = Vertical clearance above 5.5m (18 ft) required by a building required Rule 234F1a by Rule 234C H = Horizontal clearance V<sub>2</sub> = Vertical clearance 4.6m (15 ft) required required by Rule 232B by Rule 234F1b T = Transition clearance ermanent Elevator **Probe**

From IEEE Std. C2-2017, "National Electrical Safety Code." © Copyright 2016 by IEEE. All rights reserved.



From IEEE Std. C2-2017, "National Electrical Safety Code." © Copyright 2016 by IEEE. All rights reserved. The IEEE disclaims any responsibility or liability resulting from the placement and use in the described manner.

# **Maintain proper** clearance around grain bins

The state of Iowa requires specific clearances for electric lines around grain bins, with different standards for those filled by portable and permanent augers, conveyors and elevators. According to the Iowa Electric Safety Code found in Iowa Administrative Code Chapter 199 – 25.2(3) b: An electric utility may refuse to provide electric service to any grain bin built near an existing electric line which does not provide the clearances required by the American National Standards Institute (ANSI) C2-2017 "National Electrical Safety Code," Rule 234F. This paragraph "b" shall apply only to grain bins loaded by portable augers, conveyors or elevators and built after Sept. 9, 1992, or to grain bins loaded by permanently installed augers, conveyors, or elevator systems installed after Dec. 24, 1997. The Iowa Utilities Board has adopted this language.

Your local electric cooperative is required by the Iowa Utilities Board to provide this annual notice to farmers, farm lenders, grain bin merchants and city and county zoning officials. The drawings on this page show the required clearances, but your co-op's policies may be more restrictive. If you have any questions concerning these regulations – or what needs to be done before you begin placing a new grain bin or moving an existing one – please call your electric co-op for help. 🗲

# Disclaimer

These drawings are provided as part of the Iowa electric cooperatives' annual public information campaign and are based on the 2017 Edition of the National Electrical Safety Code. To view the actual drawings, refer to that publication.

Every care has been taken for the correctness of the contents of these drawings. However, the Iowa Association of Electric Cooperatives and its member cooperatives accept no liability whatsoever for omissions or errors, technical inaccuracies, typographical mistakes or damages of any kind arising from the use of the contents of these drawings, whether textual or graphical.

# Challenges of today's cooking

### BY VALERIE VAN KOOTEN

I've never been someone who hates to cook. I get tired of it, like most of us do by having to come up with something different all of the time. My well-worn recipe books open automatically to the favorites of our family. Since it's just Kent and me at home, the requirements are simpler; I don't feel the need to provide a "wellbalanced" meal each evening. He takes on a lot more grilling. And we've downsized to smaller baking dishes and don't need the 9x13-inch pans anymore.

This contrasts with the years we had three teenaged boys at home, plus lots of their friends. My hazy memory of those years was that I was constantly either cooking, baking or cleaning up from the cooking and baking. One day at the grocery store a lady looked at my overflowing cart and commented, "You must be stocking up!" I winced. It was one week's groceries. Those days have passed.

What becomes more problematic now is when our family gets together for meals at our house. With COVID restrictions, this hasn't happened for a while, but as things loosen up, we will once again get to enjoy each other's company, if not each other's food.

# **Family preferences**

My daughter-in-law hates onions. I long ago gave up on using even minced ones, as she'll pick them out. She says it's more the texture than the taste that repulses her. Often, I'll add the onions last, taking a portion out for her beforehand.

My son-in-law is vegan. This has forced a whole new way to look at meals, so we end up eating a lot of pasta when they're over, with meat as a side dish to add if desired. Frequently, he'll bring his own main dish, and I'll try to add a few



side dishes (such as a relish tray or potatoes mashed with soy milk) to the spread.

My mother is gluten-free. She long ago discovered that gluten is found in the strangest things, like toothpaste and Worcestershire sauce. You have to become an avid label reader to avoid problems. She's tried all the mixes and the flours and the recipes and says most of them taste like sand. I feel guilty every time I invite my family over for my homemade buns, knowing she's can't partake and will have to gnaw on a gluten-free cracker.

# **Meal planning**

If the whole family comes at once, it takes the skills of a D-Day commander to figure out things that everyone can and will eat. I start a list of what I can provide and what each person will need to bring themselves. Sometimes it feels as if we're each eating a separate meal.

Kent recently had a brilliant idea. Communal meals should be peanut butter-based. Or better yet, just pass around a jar of peanut butter with a knife and everyone can help themselves. Who can argue with peanut butter? Well, except those who have peanut allergies, so it's back to the drawing board. 🗲

Valerie Van Kooten is a writer from Pella who loves living in the country and telling its stories. She and her husband Kent have three married sons, two incredibly adorable grandsons and a lovely granddaughter.

